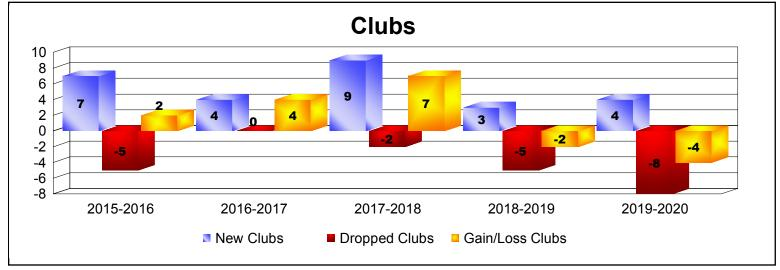
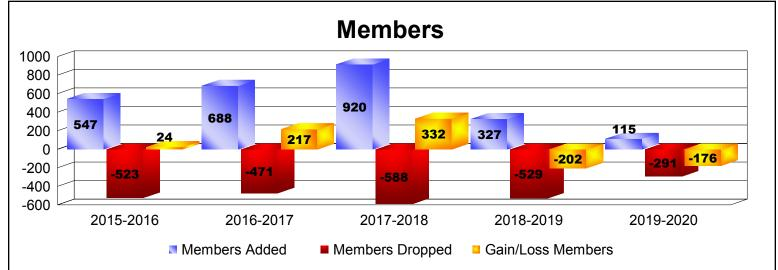
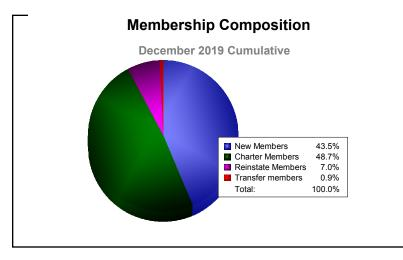
District 3233 C

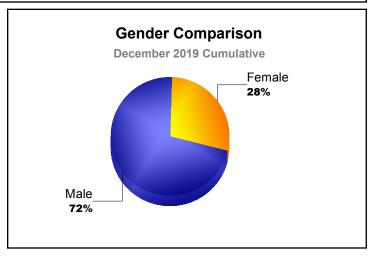
As of December 2019 Cumulative

Year	New Clubs	Dropped Clubs	Gain/ Loss Clubs	New Members	Charter Members	Reinstate Members	Transfer Members	Total Member Added	Total Members Dropped	Gain/ Loss Members
2015-2016	7	-5	2	265	192	88	2	547	-523	24
2016-2017	4	0	4	341	186	156	5	688	-471	217
2017-2018	9	-2	7	575	256	88	1	920	-588	332
2018-2019	3	-5	-2	168	96	61	2	327	-529	-202
2019-2020	4	-8	-4	50	56	8	1	115	-291	-176
Average	5	-4	1	280	157	80	2	519	-480	39









MBR0065 Page 1 of 1 1/6/2020 4:34:50AM